Online Services Tutorial Page 1 of 3

Accept or Reject My Financial Aid Awards

Step 1

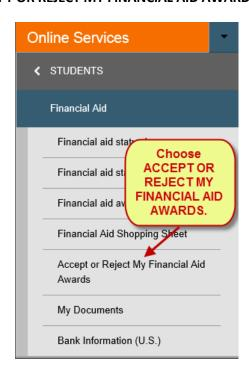
Go to your myGSU Portal homepage. Log in to the portal using your GSU username and password.

Step 2

Go to Online Services, then **STUDENTS**.



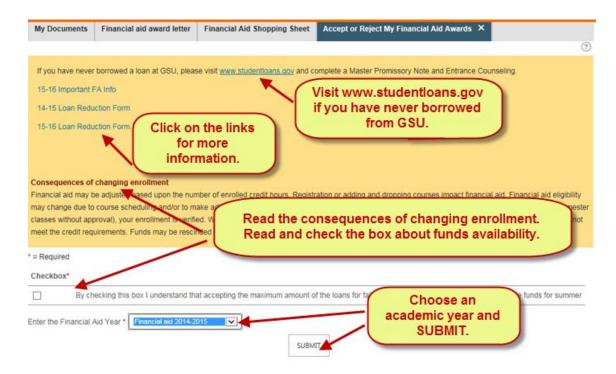
Step 3Choose **ACCEPT OR REJECT MY FINANCIAL AID AWARDS**.



Online Services Tutorial Page 2 of 3

Step 4

- 1. If you have never borrowed a loan at GSU, go to <u>Student Loans</u> to complete a Master Promissory Note and Entrance Counseling.
- 2. If you would like more information, click on one of the links at the top of the page for important Financial Aid info and loan reduction forms.
- 3. Read the consequences of changing enrollment and funds availability. Check to box to confirm that you understand the consequences of changing enrollment and the possible funds availability changes.
- 4. To view your awards to accept or reject, choose a **FINANCIAL AID YEAR.**
- 5. Then SUBMIT.



Step 5

When the ACCEPT/REJECT FA AWARDS opens, your Financial Aid package is listed. (See image on next page.)

PLEASE NOTE: All grants, scholarships and waivers are automatically accepted.

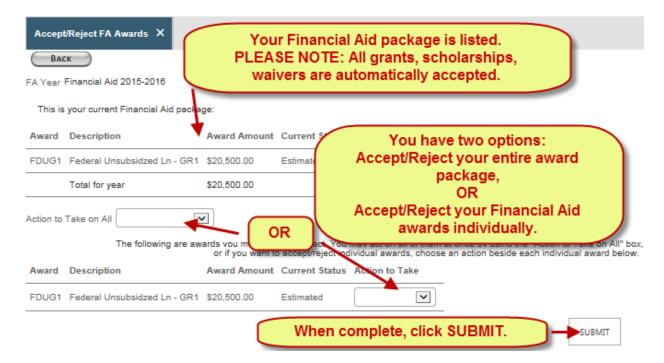
You have two (2) options:

- Accept / Reject your entire award package;
 OR
- 2. Accept / Reject your financial aid awards individually.

When complete, click SUBMIT.

Online Services Tutorial Page 3 of 3

If you have any questions, please contact the Financial Aid Office by email, or call 708.534.4480.



Step 6

After accepting the award(s), a confirmation screen will open. Click **OK** after you review it.

To view your awards anytime, go to FINANCIAL AID STATUS BY YEAR.

